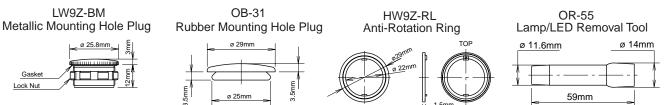
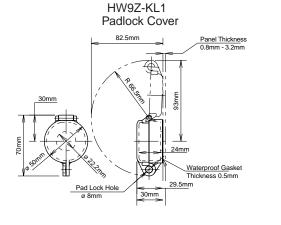
# Oiltight Switches and Pilot Devices

### Dimensions con't

#### **Accessories**

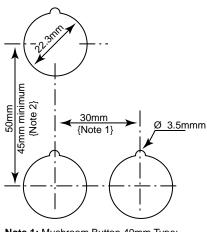








Mounting Hole Layout

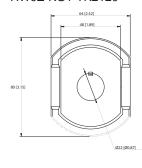



**Note 1:** Mushroom Button 40mm Type: 40mm or more

Note 2: Pilot Light: 30mm minimum

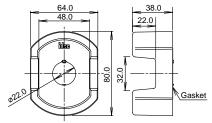
The values represent the minimum mounting centers when one stack of contact blocks is used. When two stacks or an illuminated unit is used, refer to the dimensions and consider wiring accessibility to determine minimum mounting centers.

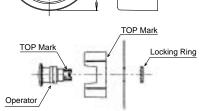
## HW9Z-KG1-TK2120

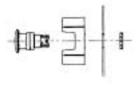


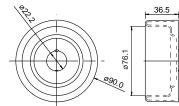


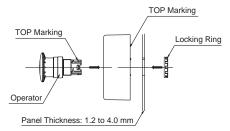
## HW9Z-KG2-TK2120











Panel Thickness: 1.2 to 4.0 mm/

www.idec.com